
# New Calligraphy Art Fudegraphy Japanese Culture

In a world where technology reigns supreme, the art of calligraphy has found a niche in the hearts of modern creatives. Fudegraphy, the Japanese term for brush painting, has emerged as a captivating art form that combines tradition with innovation. This comprehensive guide to fudegraphy will take you on a journey through the history, techniques, and expressive possibilities of this ancient art form.



#### New calligraphy art "Fudegraphy" (Japanese culture

**Book 3)** by Momoyo Nishimura

★★★★★★ 4.5 out of 5
Language : English
Text-to-Speech : Enabled
Enhanced typesetting: Enabled
Lending : Enabled
File size : 35436 KB
Screen Reader : Supported
Print length : 115 pages



### A Glimpse into the History of Fudegraphy

The origins of fudegraphy can be traced back to ancient China, where brush painting flourished as a means of communication and artistic expression. Over centuries, the art form was refined and adapted by Japanese calligraphers, who developed unique techniques and styles that showcased the beauty and complexity of the Japanese language.

In the modern era, fudegraphy has experienced a resurgence in popularity. Contemporary artists have embraced the art form as a way to express their creativity and connect with their cultural heritage. Today, fudegraphy workshops and exhibitions can be found in cities around the world, attracting enthusiasts eager to learn the secrets of this captivating art form.

#### **Essential Tools and Materials for Fudegraphy**

To embark on your fudegraphy journey, you will need a few essential tools and materials:

- Brush: The brush is the primary tool used in fudegraphy. Choose a brush with a fine tip for precise lines and a comfortable grip.
- Ink: Japanese calligraphy ink, known as sumi ink, is made from soot and water. It is available in various shades and consistencies, allowing you to create a range of effects.
- Paper: Traditional Japanese calligraphy paper, known as washi, is made from mulberry fibers. It is highly absorbent and allows the ink to flow smoothly.
- Other tools: You may also want to invest in a brush rest and a small bowl for holding ink.

#### **Basic Techniques for Fudegraphy**

Fudegraphy involves a range of techniques that allow you to create a variety of effects. Here are some basic techniques to get you started:

 Holding the brush: Grip the brush at a 45-degree angle and rest your hand lightly on the paper.

- Brushstrokes: Practice making basic strokes, such as vertical, horizontal, and curved lines. Control the thickness and shape of your strokes by varying the pressure and angle of the brush.
- Composition: Plan the layout of your characters or design before you start writing. Consider the balance, rhythm, and negative space in your composition.

#### **Expressive Possibilities of Fudegraphy**


Beyond the basic techniques, fudegraphy offers endless possibilities for artistic expression. Experiment with different ink colors, brush sizes, and paper textures to create your unique style.

Fudegraphy can be used to create a wide range of works, from traditional calligraphy to abstract paintings. It can be used for personal expression, storytelling, or even as a form of meditation.

Embarking on the journey of fudegraphy is a rewarding experience that will connect you with Japanese culture and provide a canvas for your creativity. Whether you are a beginner or an experienced artist, this guide has provided you with the knowledge and inspiration to explore this captivating art form.

#### **Further Resources**

- Japanese Calligraphy Society
- Brushstrokes: A Journal of Contemporary Calligraphy
- to Fudegraphy: A Brush Painting Tutorial



#### New calligraphy art "Fudegraphy" (Japanese culture

**Book 3)** by Momoyo Nishimura

★★★★★ 4.5 out of 5
Language : English
Text-to-Speech : Enabled
Enhanced typesetting: Enabled
Lending : Enabled
File size : 35436 KB
Screen Reader : Supported

Print length




: 115 pages



### Discover the Enigmatic Beauty and Profound Meaning in "The Art of Nothing"

An Exploration of Emptiness, Fulfillment, and the Essence of Existence In the realm of art and human experience, there lies a profound paradox that has captivated...



## The Life and Times of the Woman Who Changed Abortion: The Roe v. Wade Story

Norma McCorvey, the woman known as "Jane Roe" in the landmark Supreme Court case Roe v. Wade, lived a life marked by both tragedy and triumph. Born into poverty in...